



Ultimate₂

Technical boiler guide



Ultimate₂

The Ultimate₂ is Glow-worm's high performance ErP A rated boiler range developed for the one off installer market, and exclusively manufactured for City Plumbing Supplies.

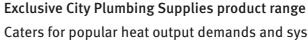
Designed using automotive grade aluminium the Ultimate₂ heat exchanger is a high quality, high efficiency product that makes the boiler not only light to install but also easy to maintain.

The Ultimate₂ range offers a choice of combi, system and regular (open vent) options and is compatible with the full range of Glow-worm controls including the popular MiGo app based control.

The Ultimate₂ also comes with a free 5 year warranty when registered through Club Energy; where installers can also benefit from business tools including the Plumbing Toolbox app, Gas Safe Notifications, Benchmark and some great rewards.







energy bills.



High Efficiency modulating Grundfos pump demand.

wherever it is installed.

ErP A rated Comes with online labelling tool for installers.

Compatible with full range of Glow-worm controls including the MiGo app based control for added efficiency.

Supported by **clubenergy** £15 cash reward, full suite of business support tools including Plumbing Toolbox App making installation easier.

Guaranteed for 5 years Club Energy, with options to extend.

Caters for popular heat output demands and system requirements.

High quality automotive grade aluminium heat exchanger Designed to last longer, easy to maintain, ultra quiet and reduces customers'

Modern bright LCD display Modern bright LCD display making it easy to change and confirm settings

Lower running costs as pump adapts to actual heating and hot water

New high efficiency boiler range with A rated label to meet ErP legislation.

5 year parts & labour guarantee comes as standard when registered through



£15 cash reward when registered through Club Energy

FREE 5 year warranty with extended options*

5



Year

Product Features & Benefits

- Combi boiler range with choice of 30, 35 kW outputs
- Modern bright LCD display with easy to use interface
- High quality automotive grade aluminium heat exchanger providing excellent performance
- High efficiency, A rated boiler for ErP energy labelling to reduce energy bills
- Grundfos modulating pump for reduced energy use
- Manual pressure gauge to make installation easy
- Uses familiar Glow-worm diagnostics for easy install & servicing
- Inbuilt filling loop



ErP A rated



Ultra quiet operation



Easy to install

and service

*When registered through Club Energy


- Compatible with full range of Glow-worm controls, flues and accessories
- Ideal for use with innovative MiGo app based control
- 5 years parts and labour guarantee with option to extend*
- Telescopic flue option available
- ø60/100 and ø80/125 flue options available
- Wide range of accessories available including spacing frame and pipe cover plate
- Plume Management kit compatible

Ultimate₂ combi boiler

The Ultimate₂ combi boiler provides central heating and hot water without the need for a cylinder to store water. The Ultimate₂ combi is available in a choice of 30kW and 35kW models and features high DHW flow rates, flexible flue options and an aluminium heat exchanger for proven reliability and performance. The Ultimate₂ also features a Grundfos modulating pump for reduced energy use and a modern bright LCD display with an easy to use interface.

Accessories

Ultimate₂ has a great choice of intelligent controls and accessories to deliver the most efficient heating system for your customers.



Ultimate ₂ combi boiler	30kW	35kW
Casing dimensions (h w d)	740mm x 418mm x 300mm	740mm x 418mm x 300mm
DHW flow rate storage/combi (l/min, 35°C rise)	12.5	14.4
60/100 Flue Length		
Horizontal Vertical	9m 9m	9m 9m
SEDBUK 2009 annual efficiency (%)	89.3	89.2
ErP Rating Heating	А	А
ErP Rating DHW	А	А


Climapro₂ RF programmable room thermostat



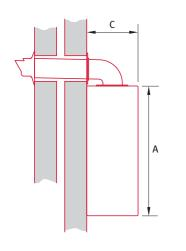
Climapro₁ programmable room thermostat

Plug in analogue

Ultimate₂ combi boiler **Technical specifications**



R



Boiler dimensions

Height (A)	Width (B)	Depth (C)
740mm	418mm	300mm

Ultimate₂ combi boiler **Technical specifications**

Casing dimensions (h	ers w.d) (mm)	
Weight (lift) (kg)	w u) (iiiii)	
Performance		
CH output (kW) Min/N	lav	
DHW output (kW) CH		
•	e/combi (l/min. 35°C rise)	
SEDBUK rating 2009		
NOx class 5 (natural g	as)	
LPG compatible		
ErP Rating Heating		
ErP Rating DHW		
Construction		
Heat exchanger mate	ial	
Burner type		
Fully modulating		
DHW plate heat excha	nger	
Integrated hydrobloc		
Installation		
Suitable for sealed sy	stems	
Inbuilt filling loop		
Inbuilt adjustable sys	tem bypass	
Inbuilt condensate tra	p/siphon	
Inbuilt boiler frost pro	tection	
Zero compartment ve	ntilation	
Pump		
Clearances		
Top (mm) (from top of	boiler)	
Side (mm)		
Bottom (mm)		
Front (mm) ²		
User Interface		
User display		
Diagnostics		
User adjustable CH te		
User adjustable DHW	temp control	
Pipes		
Water connections		
Flues		
Max horizontal ø60/1	00	
Max vertical ø60/100		
Max horizontal ø80/1	•	
Max vertical ø80/125		
Optional plume mana	gement kit ø60/100	

*See manual for clearance if side panels are to be removed to assist future service and maintenance **5mm if removable panel or door





30C	35¢
740 x 418 x 300	740 x 418 x 300
33	33
6.1/25.5	7.1/25.5
6.1/30.6	7.1/35.7
12.5	14.4
89.3	89.2
Yes	Yes
No	No
А	А
А	А
Aluminium	Aluminium
Pre-mixed	Pre-mixed
Yes	Yes
Yes	Yes
Yes	Yes
165	165
Yes	Yes
Integrated	Integrated
Yes	Yes
Yes	Yes
2 stage	2 stage
Yes	Yes
ErP fully modulating Grundfos	ErP fully modulating Grundfos
300	300
0*	0*
300	300
600**	600**
Super B	right LCD
Advanced	Advanced
Yes	Yes
Yes	Yes
2x22/2x15mm	2x22/2x15mm
2822/2815	2822/2815
9m	9m
9m	9m
25m	25m
25m	25m
Yes	Yes
Yes	Yes



£15 cash reward when registered through Club Energy

15

Product Features & Benefits

• Modern bright LCD display with easy to use interface

• High efficiency, A rated boiler for ErP energy labelling

• Grundfos modulating pump for reduced energy use

• Uses familiar Glow-worm diagnostics for easy install &

• Manual pressure gauge to make installation easy

• High quality automotive grade aluminium heat

exchanger providing excellent performance

• Sealed system in 25 kW output

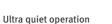
to reduce energy bills

FREE 5 year warranty with extended options*

5

Year

ErP A rated



Easy to install and service



*When registered through Club Energy

- Compatible with full range of Glow-worm controls, flues and accessories
- Ideal for use with innovative MiGo app based control
- 5 years parts and labour guarantee with option to extend*
- Telescopic flue option available
- ø60/100 and ø80/125 flue options available
- Wide range of accessories available including spacing frame and pipe cover plate
- Plume Management kit compatible

Ultimate₂ system boiler

The Ultimate₂ System boiler is suitable for homes with high hot water demands. The Ultimate₂ system is a sealed system that comes in a 25kW output and features flexible flue options and an aluminium heat exchanger for proven reliability and performance. The Ultimate₂ also features a Grundfos modulating pump for reduced energy use and a modern bright LCD display with an easy to use interface.

Accessories

Ultimate₂ has a great choice of intelligent controls and accessories to deliver the most efficient heating system for your customers.



• Inbuilt filling loop

servicing

Ultimate ₂ system boiler	25kW
Casing dimensions (h w d)	740mm x 418mm x 300mm
60/100 Flue Length	
Horizontal Vertical	9m 9m
SEDBUK 2009 annual efficiency (%)	89.3

ErP Rating

Climapro₂ RF programmable room thermostat






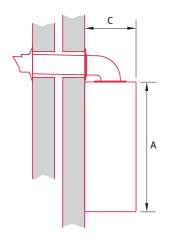
Α

Plug in analogue

Ultimate₂ system boiler Technical specifications



R



Boiler dimensions

Height (A)	Width (B)	Depth (C)
740mm	418mm	300mm

Ultimate₂ system boiler **Technical specifications**

Ultimate ₂ system boiler	255
Casing dimensions (h w d) (mm)	740 x 418 x 300
Weight (lift) (kg)	32
Performance	
CH output (kW) Min/Max	6.1/25.5
SEDBUK rating 2009	89.3
NOx class 5 (natural gas)	Yes
LPG compatible	No
ErP Rating	A
Construction	
Heat exchanger material	Aluminium
Burner type	Pre-mixed
Fully modulating	Yes
DHW plate heat exchanger	Yes
Integrated hydrobloc	Yes
Installation	
Suitable for sealed systems	Yes
Inbuilt filling loop	Integrated
Inbuilt condensate trap/siphon	Yes
Inbuilt boiler frost protection	2 stage
Zero compartment ventilation	Yes
Pump	Grundfos
Clearances	
Top (mm) (from top of boiler)	300
Side (mm)	0*
Bottom (mm)	300
Front (mm) ²	600
User Interface	
User display	Super Bright LCD
Diagnostics	Advanced
User adjustable CH temp control	Yes
Pipes	
Water connections	2x22/2x15mm
Flues	
Max horizontal ø60/100	9m
Max vertical ø60/100	9m
Max horizontal ø80/125	25m
Max vertical Ø80/125	25m
Optional plume management kit ø60/100	Yes
Optional spacing frame	Yes

*See manual for clearance if side panels are to be removed to assist future service and maintenance **5mm if removable panel or door





£15 cash reward when registered through Club Energy

HIL.

fit dimensions

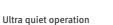
FREE 5 year warranty

5

Year

with extended options*

ErP A rated



Easy to install and service



*When registered through Club Energy

- Ideal for use with innovative MiGo app based control
- 5 years parts and labour guarantee with option to extend*
- Telescopic flue option available
- ø60/100 and ø80/125 flue options available
- Wide range of accessories available including spacing frame and pipe cover plate
- Plume Management kit compatible

Ultimate₂ regular boiler

The Ultimate₂ regular (open vent) boiler is suitable for homes with high hot water demands. The Ultimate₂ regular heat only boiler is available in a 25kW output and has been designed to be light and compact with cupboard fit dimensions. The boiler features flexible flue options and an aluminium heat exchanger for proven reliability and performance.

Accessories

Ultimate₂ has a great choice of intelligent controls and accessories to deliver the most efficient heating system for your customers.



exchanger providing excellent performance • High efficiency, A rated boiler for ErP energy labelling to reduce energy bills

• High quality automotive grade aluminium heat

• Regular 25 kW output with small compact cupboard

• Modern bright LCD display with easy to use interface

Product Features & Benefits

- Uses familiar Glow-worm diagnostics for easy install & servicing
- Compatible with full range of Glow-worm controls, flues and accessories

25kW
600mm x 375mm x 280mm
9m 9m
89.3

ErP Rating


Climapro₂ RF programmable room thermostat



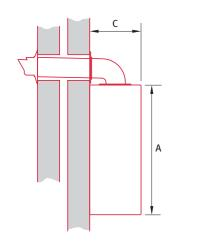


А

Ultimate₂ regular boiler **Technical specifications**



R



Boiler dimensions

Height (A)	Width (B)	Depth (C)
600mm	375mm	280mm

Ultimate₂ regular boiler **Technical specifications**

Ultimate ₂ regular boiler	25h
Casing dimensions (h w d) (mm)	600 x 375 x 280
Weight (lift) (kg)	22
Performance	
CH output (kW) Min/Max	6.1/25.5
SEDBUK rating 2009 (%)	89.3
NOx class 5 (natural gas)	Yes
LPG compatible	No
ErP Rating	А
Construction	
Heat exchanger material	Aluminium
Burner type	Pre-mixed
Fully modulating	Yes
Installation	
Inbuilt condensate trap/siphon	Yes
Inbuilt boiler frost protection	2 stage
Zero compartment ventilation	Yes
Clearances	
Top (mm) (from top of boiler)	300
Side (mm)	0*
Bottom (mm)	300
Front (mm) ²	600**
User Interface	
User display	Super Bright LCD
Diagnostics	Advanced
User adjustable CH temp control	Yes
Pipes	
Water connections	2x22mm
Flues	
Max horizontal ø60/100	9m
Max vertical ø60/100	9m
Max horizontal ø80/125	25m
Max vertical ø80/125	25m
Optional plume management kit ø60/100	Yes
Optional spacing frame	Yes

*See manual for clearance if side panels are to be removed to assist future service and maintenance **5mm if removable panel or door



Intelligent controls

All Glow-worm controls have been designed to work exclusively with the Ultimate₂ range of boilers, so they are simple to install and your customer will get the ultimate in running efficiency, convenience and comfort. The Ultimate₂ is compatible with the full range of Glow-worm controls.

The world of controls explained

Weather compensation uses our outdoor sensor to measure outside temperature and adjusts the flow temperature to meet daily heating demands. The colder it is outside, the hotter the flow temperature to the radiators. As the weather gets warmer the flow temperature is cooler. This ensures the boiler operates in the most efficient way to maintain stable temperature levels and lower energy bills further.

Plug in timer and Climastat Thermostat

- Wall mounted Climastat connects using simple low voltage eBus
- Traditional interface for customers to set heating programmes
- eBus connected Climastat means the boiler will modulate to manage heating in the most efficient way possible
- Heating & hot water mode on indicator
- Service, fault and maintenance indication
- Clear digital display with 0.5°C temperature intervals
- Wide temperature range 5 30°C



Plug in Timer	
Room Thermostat	
Programmable Room Thermostat	\checkmark
Wireless controls	
Load Compensation	\checkmark

Weather compensation not possible

Climapro₁ Wired & Wireless Programmable Thermostat

- Secure wall mounted thermostat is wired using simple low voltage eBus
- User friendly design with bright backlight
- Clear straightforward menus to set heating & hot water programmes
- Annual service reminder and auto daylight saving time
- eBus connected Climapro₁ means the boiler will modulate to manage heating in the most efficient way possible
- P • Weather compensation using a simple wireless outdoor sensor
- Climapro₁ RF wireless version available
- Climapro₁ wired version can be used with the smart wiring centre to offer two heating and one hot water zone. (S Plan Plus)
- Automatic daylight savings time

Plug in Timer	
Room Thermostat	
Programmable Room Thermostat	\checkmark
Wireless controls	
Load Compensation	\checkmark
Weather Compensation*	\checkmark

*When an outdoor sensor is included

Climapro₂ Wireless Programmable Thermostat

- Wireless thermostat works anywhere in the home
- Wall bracket for base location and secure storage
- RF receiver slots into the boiler, simple wireless setup, no electrician required
- User friendly design with bright backlight
- · Clear straightforward menus to set heating & hot water programmes
- Annual service reminder and auto daylight saving time
- eBus connected Climapro₂ RF means the boiler will modulate to manage heating in the most efficient way possible
- Weather compensation using a simple wireless outdoor sensor

MiGo App based programmable room thermostat

- Smart phone App for Apple & Android devices to manage heating & hot water on the go.
- Simple & straightforward installation Installed and running in less than 30 minutes
- Easy & intuitive interface Fast and straightforward temperature control
- Self learning MiGo automatically learns the energy requirements of your home
- Installation assistant Seriously simple step by step pairing process
- Internet weather compensation MiGo only ever uses your energy as and when it needs to without the need for an outside temperature sensor
- Energy consumption monitoring Gas and electricity consumption for both heating and DHW
- eBUS communication MiGo and Glow-worm boilers speak the same 'language'!
- One heating circuit and DHW management DHW and central heating control from one device
- In room thermostat can be wall mounted or a portable table top version
- Electronic paper display Clear display with low energy consumption
- Multi user sharing and multi-home control You and your family can manage several heating systems for the same or different locations

Smart Wiring Centre₂ intelligent wiring centre

- Coloured plug-in wiring connections
- eBUS low voltage communication
- · Compatible with system and open vent range boiler
- Compact and neat design
- Compatible with traditional heating systems (S & Y Plan)
- Two heating circuit with domestic hot water control. (S Plan Plus) when used with Climapro1
- Intelligent hot water control



ULTIMATE₂ CONTROLS 17





Plug in Timer	
Room Thermostat	
Programmable Room Thermostat	\checkmark
Wireless controls	\checkmark
Smartphone App controls	\checkmark
Load Compensation	\checkmark
Weather Compensation	\checkmark

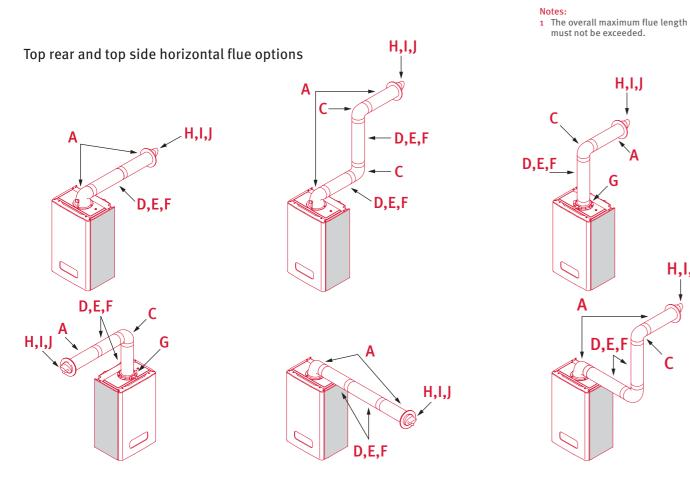


*Class VI possible when used with outdoor sensor

Horizontal flueing options

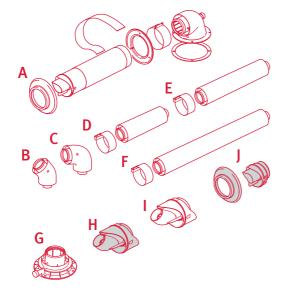
The horizontal flueing information below applies to the Ultimate₂ range of High Efficiency boilers.

Boiler	Ø60/100 Max horizontal	Ø80/125 Max horizontal
Ultimate, combi 30/35c	9m	25m
Ultimate ₂ system 25s	9m	25m
Ultimate ₂ regular 25h	9m	25m



Horizontal flue accessories

Component	Description	Part Number Ø60/100	Part Number Ø80/125
А	Horizontal Telescopic flue	A2043600	0020104551
В	45° Bend (2 off)	2000460485	0020104557
С	90° Bend (1 off)	2000460484	0020104556
D	0.5m Extension (1 off)	2000460481	0020104553
E	1m Extension (1 off)	2000460482	0020104554
F	2m Extension (1 off)	2000460483	0020104555
G	Vertical Flue Adaptor	0020209763	0020209764
Н	Deflector Terminal (Black)	0020060582	-
I	Deflector Terminal (White)	0020060583	-
J	Black Terminal	A2043700	-



must not be exceeded.

H,I,J

D,E,F

H,I,J

(

Vertical flueing options

The vertical flueing information below applies to the Ultimate₂ range of High Efficiency boilers.

Boiler	Ø60/100 Max vertical	Ø80/125 Max vertical	Compatible with Plume Management Kit
Ultimate, combi 30/35c	9m	25m	YES
Ultimate ₂ system 25s	9m	25m	YES
Ultimate ₂ regular 25h	9m	25m	YES

Vertical flue options

G,M G,M C.D.E C,D,E

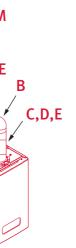
Notes: i Horizontal sections must have a continuous fall of at least 2.5° (44mm/metre) back to the boiler.

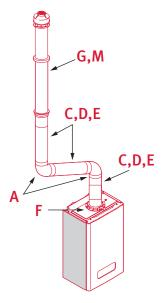
Vertical flue accessories

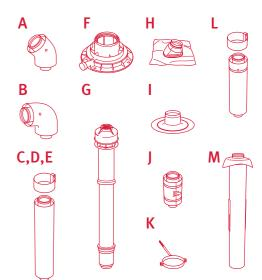
Component	Description	Part Number Ø60/100	Part Number Ø80/125
Α	45° Bend (2 off)	2000460485	0020104557
В	90° Bend (1 off)	2000460484	0020104556
С	0.5m Extension (1 off)	2000460481	0020104553
D	1m Extension (1 off)	2000460482	0020104554
E	2m Extension (1 off)	2000460483	0020104555
F	Vertical Flue Adaptor	0020209763	0020209764
G	Vertical Roof Terminal	2000460480	0020104552
Н	Pitched Roof Flashing	2000460479	-
I.	Flat Roof Flashing	2000460478	-
J	Sliding Sleeve	2000460487	0020104558
K	Fixing Bracket (5 off)	2000460486	0020104559
L	Telescopic Extension	A2036900	-
М	Ridge Tile Terminal	A2043800	-

Notes:

1 The overall maximum flue length must not be exceeded.







Training

Glow-worm offer a range of online and centre based facilities covering the complete Glow-worm range. To find out more please call 01773 596156 or email training@glow-worm.co.uk

Support

Expert advice and support from installation to maintenance

Technical help

 If you have a technical question simply call our technical help line on 0330 100 7679 or email technical@glow-worm.co.uk for a straightforward answer

Genuine high quality spares

- Spares availability for up to 15 years after production ends
- Nationwide spares stockists with over 500 locations
- Next day delivery service for emergency orders contact spares on 01773 596 090 or spares@glow-worm.co.uk

Nationwide after sales service

- Supporting you with technical help and after sales service online, over the telephone and on the road
- 250 engineers based around the UK, carrying over 1,500 different spare parts
- 97% first time fix rate

For our service department please call 0330 100 7678 or email customerservice@glow-worm.co.uk

clubenergy

The award winning loyalty programme from Glow-worm

Enjoy great member benefits when you register your Ultimate₂ installations including...







£15 cash reward When registered through Club Energy

Business Free 5 year warranty When registered through Club Energy, option to extend

Development Free tools to grow your business

Plumbing Toolbox - The industry leading installer App for Club Energy members

Designed to make your working life easier!

The Plumbing Toolbox App includes loads of useful stuff... ER **Register your** Merchant Locator Fix that fault Installs no more wild quick and easy fault code identification goose chases {¢]

> **Every manual** wherever you are, right there in your pocket

Service Reminders helping to keep you organised

To find out more about how you can benefit from Club Energy or join free today visit www.clubenergy.co.uk or call 0845 275 7018







Training Free training



Business Tools including instant Gas Safe notifications



Literature

There are a number of easy ways for you to access Glow-worm product literature:

- Via our installer App Plumbing Toolbox
- Via telephone 01773 596 013
- Available to download online at www.glow-worm.co.uk
- Via email literature@glow-worm.co.uk

22 NOTES

NOTES 23





Head Office 01773 824 639 info@glow-worm.co.uk

Literature 01773 596 013 literature@glow-worm.co.uk

Service Department 0330 100 7678 customerservice@glow-worm.co.uk Installer Technical Support 0330 100 7679 technical@glow-worm.co.uk

Training 01773 596 156 training@glow-worm.co.uk

Spare Parts 01773 596 090

Club Energy 01865 893417 clubenergy.co.uk



INVESTOR IN PEOPLE

Glow-worm

Nottingham Road Belper Derbyshire DE56 1JT

www.glow-worm.co.uk